



Access Point | Datasheet

EAP625-Outdoor HD


AX1800 Indoor/Outdoor Wi-Fi 6 Access Point



Highlights

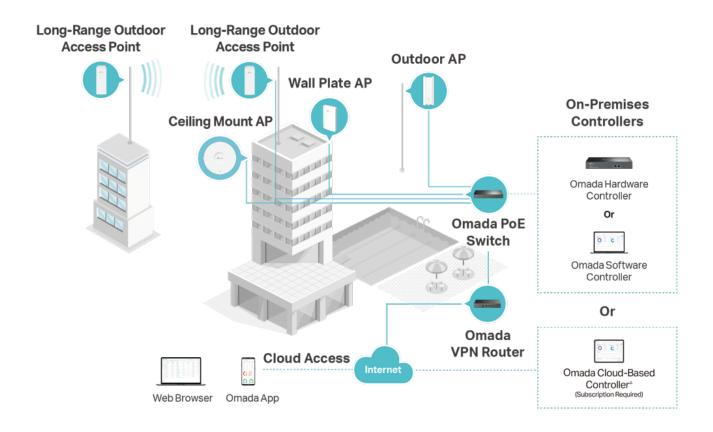
- Up to 1.8 Gbps WiFi 6 Speeds: 574 Mbps on 2.4 GHz + 1201 Mbps on 5 GHz.*
- Supports WiFi 6 technologies, such as 1024-QAM and OFDMA, etc.*
- High-density connectivity up to 1,000+ clients.*
- Long-range coverage with the high-power amplifier and 2× detachable antennas.
- Advanced Functions: Centralized management, Omada mesh, and seamless roaming.*
- PoE+ Powered: Supports 802.3at PoE (adapter not included).

Product Pictures



Omada Solution

TP-Link Omada provides one-stop access to high-quality services and high-performance products for small and medium-sized businesses, integrating complete network devices such as access points, switches, and routers. It's ideal for use in offices, hotels, schools, restaurants, and more.



Specifications

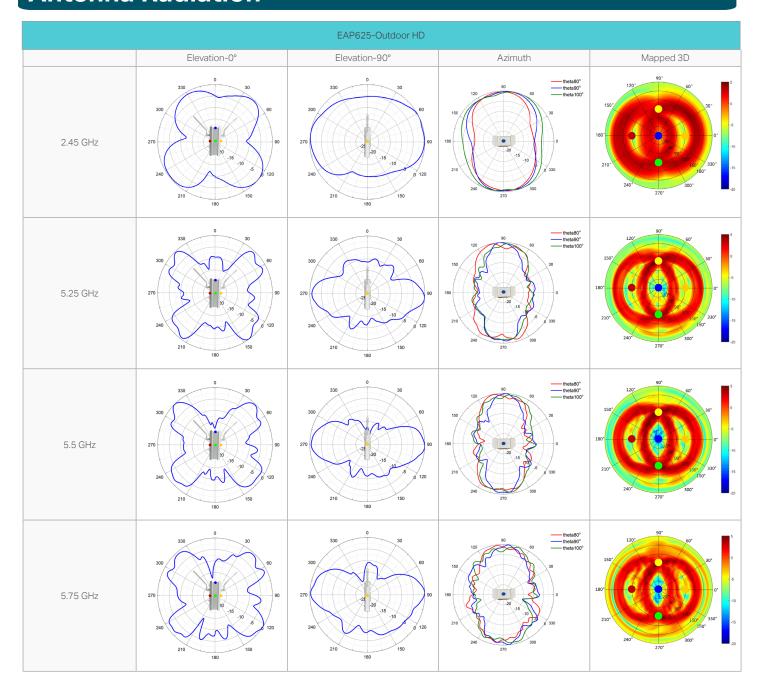
AX1800 Indoor/Outdoor Wi-Fi 6 Access Point	Model		EAP625-Outdoor
Wi-Fi Standards	Name		AX1800 Indoor/Outdoor Wi-Fi 6 Access Point
Maximum Data Rate 574 Mlpps (2.4 GHz) + 1201 Mlpps (5 GHz) Wireless Client Capacity 1000+ Bluetooth Supported Antennas 2 External Dual-Band Omni Antennas 2.4 GHz: 3.0 dBi; 5 GHz: 5.0 dBi 6 GHz Band1&2, EIRP), < 30 dBm (5 GHz Band1&2, EIRP), < 30 dBm (5 GHz Band3, EIRP);	Main Design	LAN Interfaces	1x Gigabit Ethernet Port
Wireless Client Capacity 1000+		Wi-Fi Standards	IEEE 802.11a/b/g/n/ac/ax
Biluetooth Supported		Maximum Data Rate	574 Mbps (2.4 GHz) + 1201 Mbps (5 GHz)
Antennas 2 External Dual-Band Omni Antennas 2.4 GHz: 3.0 dBi; 5 GHz: 5.0 dBi Transmit Power CE: < 20 dBm (2.4 GHz), < 23 dBm (5 GHz Band1&2, EIRP), < 30dBm (5 GHz Band3, EIRP); FCC: < 25 dBm (2.4 GHz), < 25 dBm (5 GHz) 2.4 GHz: 11xx HE20 MCS0:-94.5 dBm;11ax HE20 MCS11:-66dBm 11ax HE40 MCS0:-92 dBm;11ax HE20 MCS11:-63.5 dBm 5 GHz: 11ax HE20 MCS0:-94.5 dBm;11ax HE20 MCS11:-63.5 dBm 5 GHz: 11ax HE20 MCS0:-94.5 dBm;11ax HE20 MCS11:-61 dBm 11ax HE40 MCS0:-91 dBm;11ax HE40 MCS11:-61 dBm 11ax HE40 MCS0:-91 dBm;11ax HE40 MCS11:-57.5 dBm Centralized Management Omada Hardware Controller Omada APP • Captive Portal Authentication • Captive Portal Authentication • Access Control • Maximum number of MAC Filter Wireless Isolation between Clients VLAN • Rogue AP Detection • Clients VLAN • Rogue AP Detection • Control • Clients VLAN • Rogue AP Detection • Control • Control • Clients VLAN • Rogue AP Detection • Control • Control • Clients VLAN • Control • Clients • Control • Clients • C		Wireless Client Capacity	1000+
Antennas		Bluetooth	Supported
Transmit Power FCC: < 25 dBm (2.4 GHz), < 25 dBm (5 GHz)		Antennas	
Reception Sensitivity		Transmit Power	
Centralized Management Omada Software Controller • Omada Hardware Controller • Omada APP • Captive Portal Authentication • Access Control • Maximum number of MAC Filter 4000 Wireless Isolation between • Clients VLAN Rogue AP Detection •		Reception Sensitivity	11ax HE20 MCS0:-94.5dBm;11ax HE20 MCS11:-66dBm 11ax HE40 MCS0:-92dBm;11ax HE40 MCS11:-63.5dBm 5GHz: 11ax HE20 MCS0:-94.5dBm;11ax HE20 MCS11:-64dBm 11ax HE40 MCS0:-91dBm;11ax HE40 MCS11:-61dBm
Centralized Management Omada Hardware Controller • Omada APP • Captive Portal Authentication • Access Control • Maximum number of MAC Filter 4000 Wireless Isolation between • Clients VLAN Rogue AP Detection •		Oraș de Cefture Oraș llea	
Omada APP	O - unturality of Manager and and		
Captive Portal Authentication •			
Access Control •			
Maximum number of MAC Filter		<u> </u>	
Security Wireless Isolation between Clients VLAN Rogue AP Detection Wireless Isolation between Rogue AP Detection			
Security Clients • VLAN • Rogue AP Detection •			4000
VLAN • Rogue AP Detection •			•
Rogue AP Detection •			•
		Wireless Encryption	WPA-Personal/Enterprise, WPA2-Personal/Enterprise, WPA3-Personal/Enterprise
802.1X Support •			

Model		EAP625-Outdoor
	Multiple SSIDs	16 (8 for each band)
		US:
		2G:1 - 11
	Channel	5G: 36,40,44,48,52,56,60,64,100,104,108,112,116,120,124,128,132,136,140,149,153,157,161,165
		EU:
		2G:1 - 13
		5G: 36,40,44,48,52,56,60,64,100,104,108,112,116,120,124,128,132,136,140
	Enable/Disable Wireless Radio	•
	Enable/Disable SSID Broadcast	•
	Guest Network	
	Automatic Channel Assignment	A disease a said Dayson and all Day
	Transmit Power Control	Adjust transmit Power on dBm
	QoS (WMM)	
Wireless Function	Seamless Roaming Mach	
	Mesh Beamforming	
	MU-MIMO	2x2 MU-MIMO DL
		UL/DL OFDMA
	OFDMA Rata Limit	
	Rate Limit	Based on SSID/Client •
	Load Balance	
	Airtime Fairness	
	Band Steering	
	RADIUS Accounting	
	MAC Authentication	•
	Reboot Schedule	•
	Wireless Schedule	
	Wireless Statistics	
	Static IP/Dynamic IP 802.11ax	
	802.11ax 802.11ac	8 Mbps to 1201 Mbps (MCS0-MCS11, NSS = 1 to 2 HE20/40/80)
		6.5 Mbps to 1083.3 Mbps (MCS0-MCS9, NSS = 1 to 2 VHT20/40/80)
Support Data Rates	802.11n	6.5 Mbps to 300 Mbps (MCS0-MCS15, HT20/40)
	802.11g	6, 9, 12, 18, 24, 36, 48, 54 Mbps
	802.11b	1, 2, 5.5, 11 Mbps
	802.11a	6, 9, 12, 18, 24, 36, 48, 54 Mbps
Management	LED ON/OFF Control Management MAC Access	-
	Control	•
	Web-based Management	•
	SNMP	v1, v2c, v3
	SSH	•
	Restore & Backup	•
	Firmware update via Web	•
	NTP	•
	System Log	•
	Email Alerts	•
Physical & Environment	Power Supply	802.3at PoE or 48V Passive PoE (PoE Adapter Not Included)
		EU: 12.5W (802.3at PoE or Passive PoE)
	Maximum Power Consumption	US: 14.7W (802.3at PoE or Passive PoE)
	Reset	•
	Mounting	Pole/Wall mouting (Kits included)



Model		EAP625-Outdoor
Others	Certifications	CE, FCC, RoHS
	Dimensions (W x D x H)	280.4 × 182.2 × 56.9 mm (excluding the detachable external antennas)
	Net Weight	886g
	Enclosure Material / Rack Material	PC
	Lightning Protection	Air discharge: ±8kV
		Contact discharge: ±4kV
		Common mode 10/700: ±6kV
	Environment	Operating Temperature: -30 °C-70 °C (-22 °F-158 °F);
		Storage Temperature: -40 °C-70 °C (-40 °F-158 °F);
		Operating Humidity: 10%–90% non-condensing;
		Storage Humidity: 5%–90% non-condensing;

Antenna Radiation



Disclaimers

- * Maximum wireless transmission rates are the physical rates derived from IEEE Standard 802.11 specifications. Range, coverage, and maximum quantity of connected devices are based on test results under normal usage conditions. Actual wireless data throughput, wireless coverage, and quantity of connected devices are not guaranteed and will vary as a result of 1) environmental factors, including building materials, physical objects, and obstacles; 2) network conditions, including local interference, volume and density of traffic, product location, network complexity, and network overhead; and 3) client limitations, including rated performance, location, connection quality, and client condition.
- * Use of WiFi 6 (802.11ax) and its features, including OFDMA, and 1024-QAM, requires clients to support the corresponding features.
- * The actual capacity depends on the wireless environment and client traffic and is generally less than the maximum number of client connections.
- * Omada Mesh, Seamless Roaming, Cloud Access, and Captive Portal require the use of Omada SDN controllers. Go to Omada Mesh Product List to find all the models supported by Omada mesh technology, and refer to the User Guides for Omada SDN Controllers for configuration methods.
- * Protection against lightning and electro-static discharge may be achieved through proper product setup, grounding and cable shielding. Refer to the instruction manual and consult an IT professional to assist with setting up this product.
- * Actual network speed may be limited by the rate of the product's Ethernet WAN or LAN port, the rate supported by the network cable, Internet service provider factors and other environmental conditions.
- * PoE budget calculations are based on laboratory testing. Actual PoE power budget is not guaranteed and will vary as a result of client limitations and environmental factors.
- * MU-MIMO capability requires client devices that also support MU-MIMO.



Some models featured in this guide may be unavailable in your country or region. Visit TP-Link website for local sales information: https://www.tp-link.com/. Specifications are subject to change without notice.

© 2023 TP-Link

